# Word Families Based on Common Words, Showing How Words Are Related in Form and Meaning



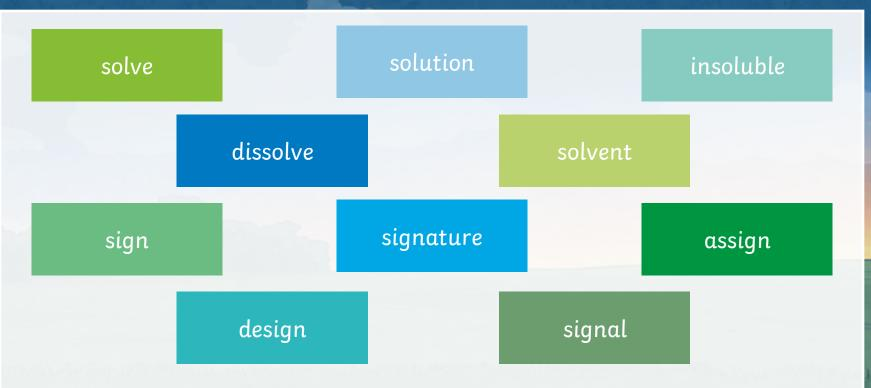




# This week we are looking at words which belong to two different word families...

What do you notice about these words?





Which word families do these words have in common?

How does that word family affect how the word is spelt?

How does that word family affect the meaning of the words?

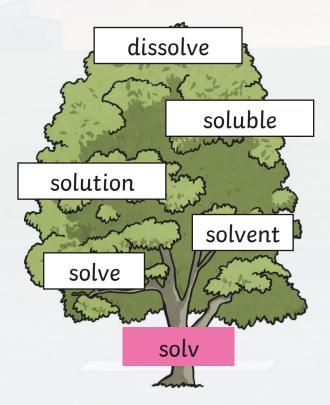
'SOLV' which is often associated with words that mean 'to loosen' or 'to release'.

'Sign', which is often associated with words that mean 'to seal' or 'to mark'.

#### Look at these 'solv' words

Do you know what all your words mean?

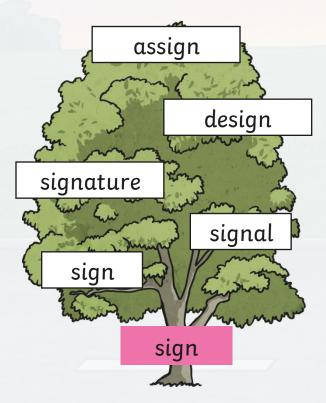
These will be your 'solv' spelling words for this week...



### Look at these 'sign' words

Do you know what all your words mean?

These will be your 'sign' spelling words for this week...



### Here are this week's spellings to practise.

solve

sign

solution

signature

insoluble

assign

dissolve

design

solvent

signal

